STAR PLAY SCHOOL

Dear Parents, Today's assignment

In Let's English - Alphabet "U (Page Number 60 & 61) in Let's Learn Alphabet Book


- Characteristic Content of Paper's
- 👉 Phonics A to P
- 👉 Dusshera play
- E.V.S Our Helpers in Fun with Picture Dictionary

Home Assignment -

Learn Alphabet Book
Learn Alphabet Book

Learn Phonics ( A To P ) & Rhyme Bits Of Paper





and discussion


6(

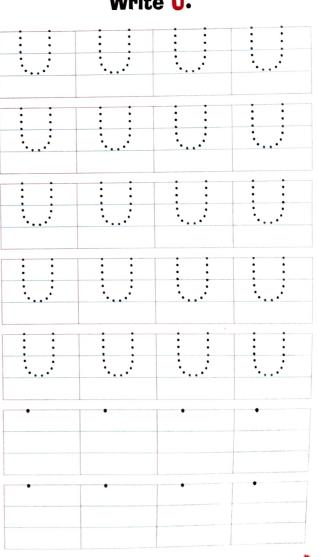
Letter 'U' • Emphasize on words like up, under, untidy, underline, unicorn, underground, unhappy, raft activity Let the class make a 'U' collage by pasting bits of paper on a big 'U' drawn

on a sheet.

Encircle the 'U' with correct formation.

# Help the Uncle reach the Write U.





## **OUR HELPERS**



# BITS OF PAPER

Bits of paper, Bits of paper, Lying on the floor, Lying on the floor, Makes the place untidy, Makes the place untidy, Pick them up, Pick them up.


۲

۲


15

77

### Letter O



### Pictures that begins with letter **0**.




Letter 'O' activities and discussion

50

- Say the name of each picture aloud and ask the class to listen to the 'O' sound.
- Emphasize on words like on, over, off, ox, ostrich, office, olives, oil, pot, mop, dog, etc.
  - Craft activity: Let the children make 'O' by dipping a round object like a glass or a bowl in colour and stamping on a sheet.





ll

### Colour the Orange.

Write <mark>0</mark>. Skill Focus: • Eye-hand coordination • Drawing Colouring

51